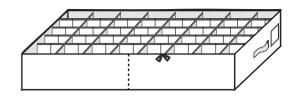
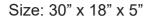
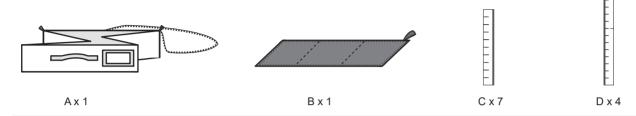
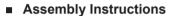
TIDY&CO.

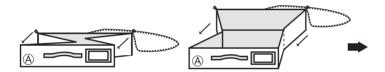



40 Cell Ornament Organizer With Dividers

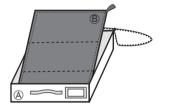




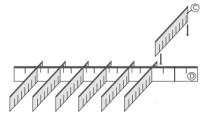




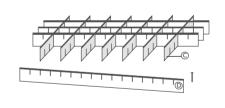




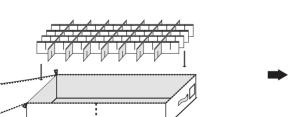
1. Unzip and unfold the product.



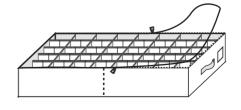
2. Unfold B and slide it into the bottom of A.



3. To assemble the dividers: Take first piece of D so that the grooves are facing up.Place all 7 C pieces along D so that the C grooves are facing down.



4. Add 3 remaining D pieces along C as shown.



5. Put the dividers into the product.

6. Add ornaments and zip the product closed to store